Bioinformatics

Welcome

What is Bioinformatics

- Bioinformatics = Bio + Informatics
- Informatics = Information + Automation
 - Informatics applies the principles of information science to solve problems using data
 - Informatics describe the science of automating information interactions
- Bioinformatics is an interdisciplinary field that develops methods and software tools for understanding biological data
- Bioinformatics combines biology, computer science, information engineering, mathematics and statistics to analyze and interpret the biological data.

Bioinformatics

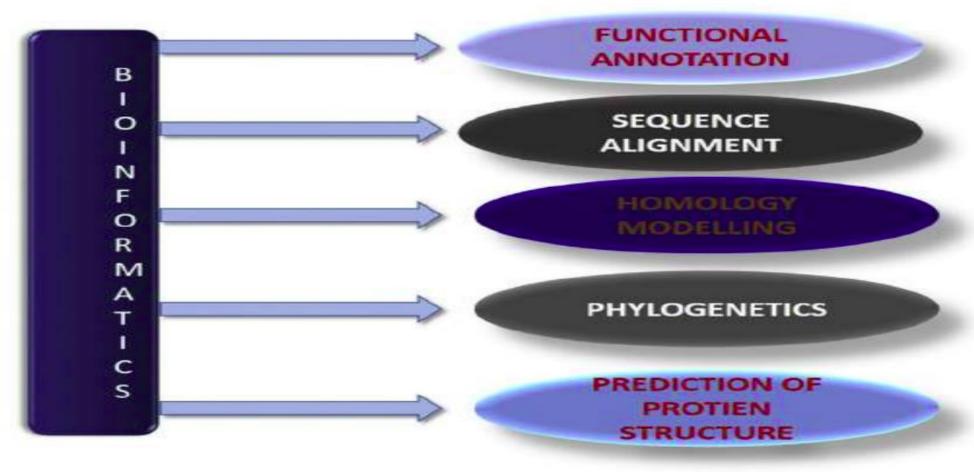


FIGURE 1.1

Bioinformatics— A crosstalk between different Sciences.

Common Activities in Bioinformatics

- **Genomics** refers to the sequencing and analysis of genomic entities, including genes and transcripts, in an organism.
 - A genome is the complete set of DNA sequences that codes for the hereditary material that is passed on from generation to generation.
 - These DNA sequences include all of the genes (the functional and physical unit of heredity passed from parent to offspring) and transcripts (the RNA copies that are the initial step in decoding the genetic information) included within the genome.
- Proteomics refers to the analysis of the complete set of proteins or proteome.

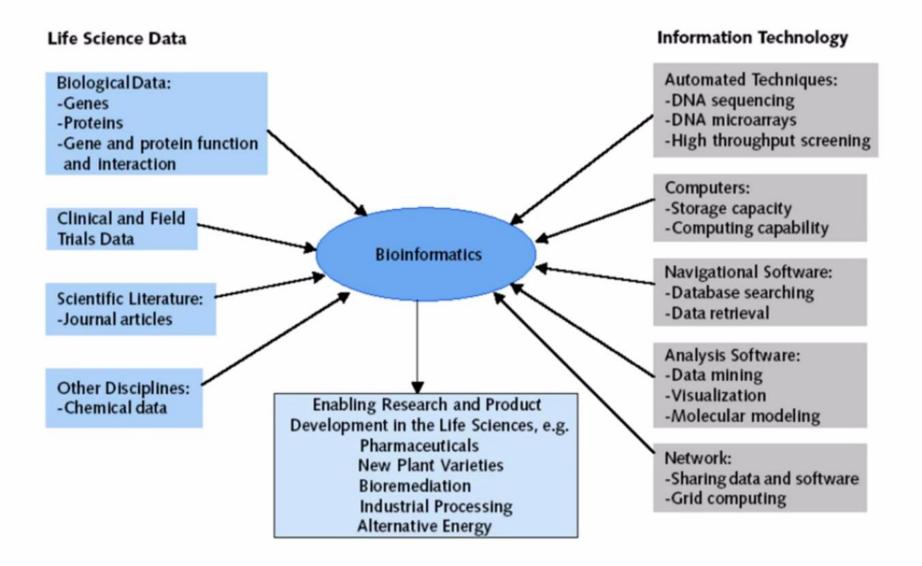
Common Activities in Bioinformatics

- Metabolomics is the large-scale study of small molecules, commonly known as metabolites, within cells, biofluids, tissues or organisms.
- Transcriptomics is the study of the transcriptome.
 - A transcriptome is the complete set of RNA transcripts that are produced by the genome, under specific circumstances or in a specific cell—using high-throughput methods, such as microarray analysis

Usefulness of Bioinformatics

- To understand the organizational principles within nucleic acid and protein sequences, called proteomics
- Used in genomics and proteomics
- For the identification of candidates genes and single nucleotide polymorphisms ().
- Useful for understanding the genetic basis of disease, unique adaptations, desirable properties (esp. in agricultural species), or differences between populations.
- Bioinformatics provides the tools for applying scientific method to large-scale data

Bioinformatics Discipline



 Since the word Bioinformatics was coined in 1991, more and more topics have been integrated into the loosely definition of Bioinformatics. Just like the word biotechnology, Bioinformatics encompasses disciplines that may or may not be directly related to Bioinformatics itself.

Bioinformatics

Central Dogma & Protein

Structures

Bioinformatics

Central Dogma (from DNA to Protein)

Central dogma was first enunciated by Francis Crick in 1958 [68] and restated in a *Nature* paper published in 1970 [67]. Central dogma describes the process of transferring information from DNA to RNA to protein. It states that the information from DNA is transferred sequentially to RNA to protein and the information cannot be transferred back from protein to either protein or nucleic acid. In other words, once information gets into protein, it cannot flow back to nucleic acid.

The information transfer process consists of two steps (see Figure 1.11).

- Transcription: DNA is transcribed to mRNA. During the transcription process, an mRNA is synthesized from a DNA template resulting in the transfer of genetic information from the DNA molecule to the mRNA.
- Translation: mRNA is translated to protein. In the translation process, the mRNA is translated to an amino acid sequence by stitching the amino acids one by one; thus the information obtained from DNA is transferred to the protein, through mRNA.

The subsections below discuss transcription (prokaryotes), transcription (eukaryotes), and translation. Figure 1.12 summarizes the steps of information transfer from DNA to protein.

- Central Dogma

Transcription

Translation

Information flowing from to protin is called gene expenses to protein

Translation

Translation

Translation

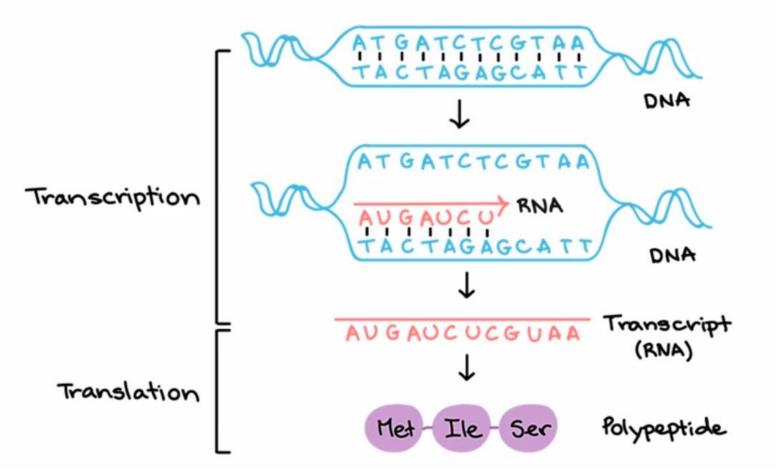
The central dogma of molecular biology deals with the detailed transfer of genetic information from DNA – RNA – Proteins in a sequential manner.

Let's begin the central dogma of biology describes as just that it provides the basic framework for how genetic information flows from a DNA sequence to a protein powder inside cells.

This process of genetics information flowing from DNA RNA to protin is called gene expression.

- The central dogma of biology describes just that.
- It provides the basic framework for how genetic information flows from a DNA sequence to a protein product inside cells.
- This process of genetics information flowing from DNA to RNA to protein is called gene expression.

- Central Dogma - Replicate



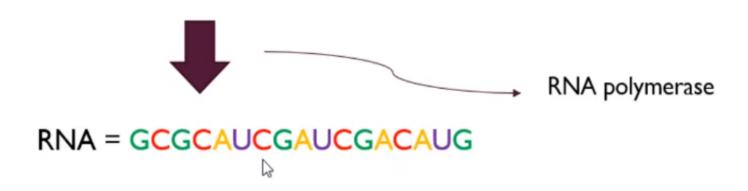
converted to RNA in a process called transcription, which is the first step of gene expression, where a segment of DNA is copied into RNA polymerase.

- First, the double-stranded DNA molecule is partially 'unzipped' and an enzyme called RNA polymerase literally copies the gene's nucleotides one by one into an RNA molecule.
- Like DNA, RNA is made of a particular sequence of nucleotides.
- Unlike DNA, RNA has only a single strand, and is a more fragile and temporary molecule inside the cell.
- Very importantly, RNA is small and can easily exit the nucleus and go to the cytoplasm, where proteins are made.
- The sequence encoded in the RNA molecule is decoded and converted into an amino acid sequence in a process called translation.

TRANSCRIPTION OF A DNA STRAND

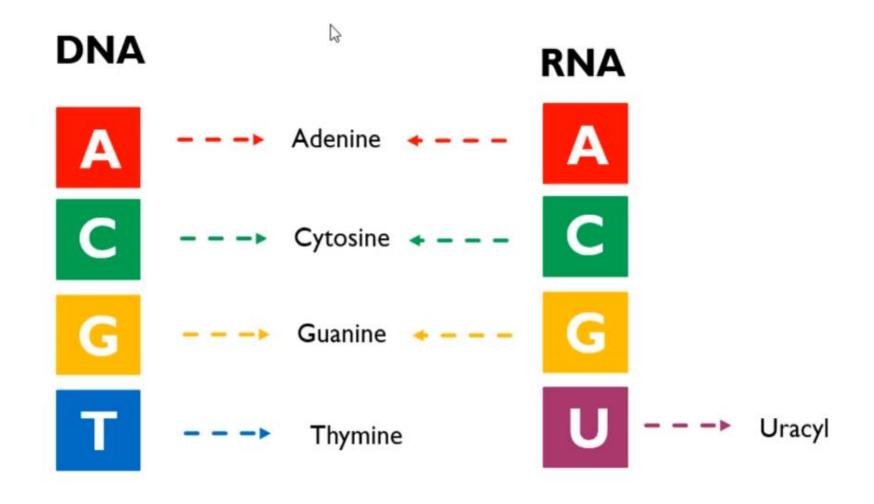
Transcription of a DNA sequence

DNA = CGCGTAGCTAGCTGTAC





MAJOR DIFFERENCE



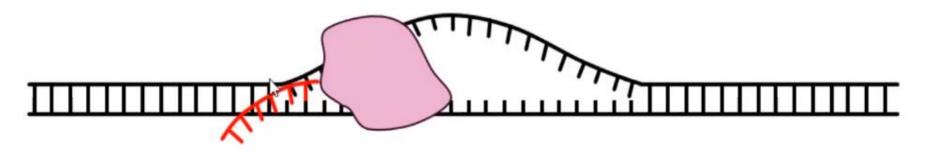




TRANSCRIPTION OF A DNA STRAND

Transcription of a DNA sequence

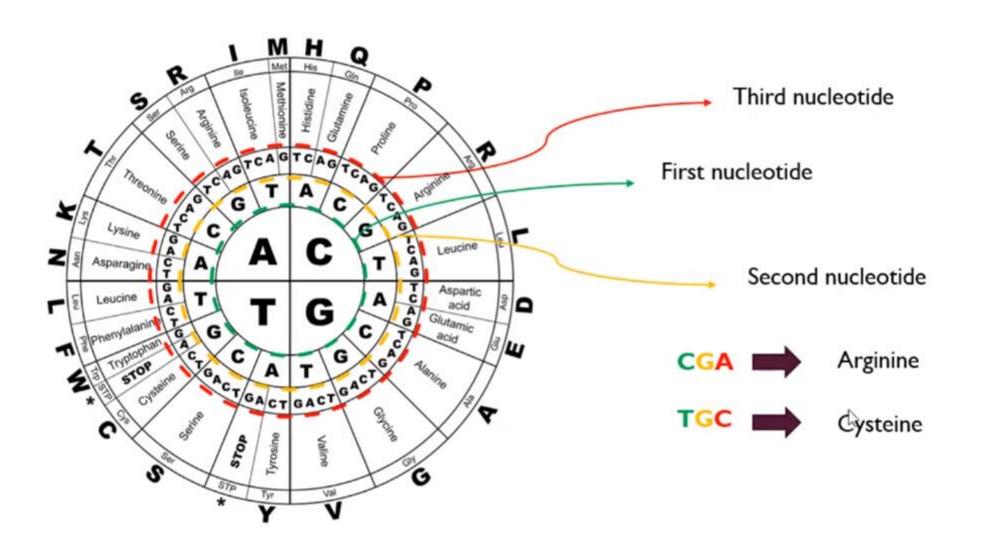
DNA RNA RNA polymerase







GENETIC CODES - FROM GENES TO PROTEIN



Bioinformatics

Table 2.1 Web-based resources for completed genome projects.

Resource	Description	URL
EBI	European Bioinformatics Institute	http://www.ebi.ac.uk/genomes/
NCBI	Entrez at National Center for Biotechnology Information	http://www.ncbi.nlm.nih.gov/Entrez/
TIGR	The Institute for Genomic Research	http://www.tigr.org.tdb
GNN	Genome News Network	http://gnn.tigr.org/sequenced. genomes/genome.guide.p1.shtml
GOLD	Genomes Online Database	http://www.ergo.integratedgenomics.com/GOLD/
Cyanobase	Kazusa Research Institute	http://bacteria.kazusa.or.jp/cyano/ (google – cyanobase)
Infobiogen	Complete Microbial Genomes	http://www.infobiogen.fr/doc/data/ complete.genome.html

WHAT IS PYTHON USED FOR?

